



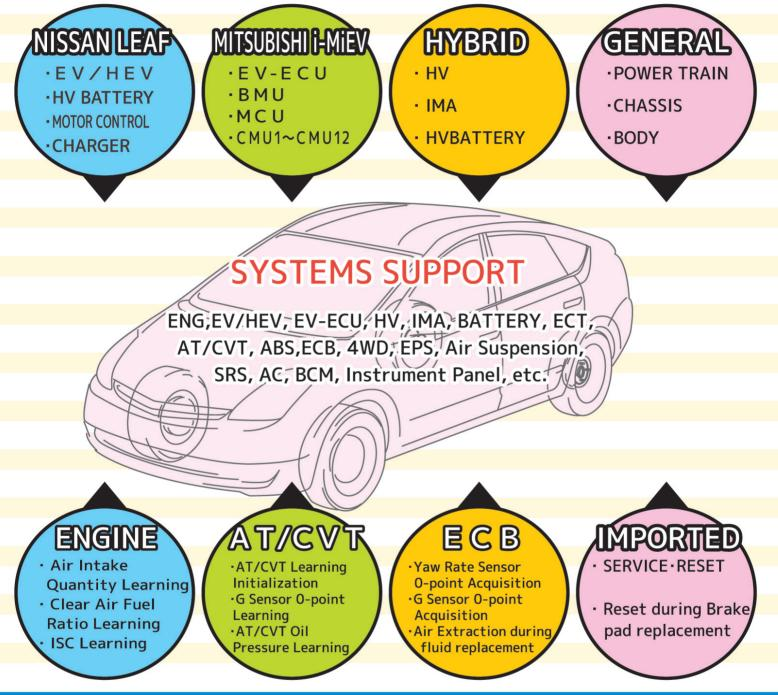
DT-3300

Professional Diagnostic Tester equipped with 2CH Oscilloscope is a total support for diagnostic works for Hybrid cars, imported cars, trucks and buses.

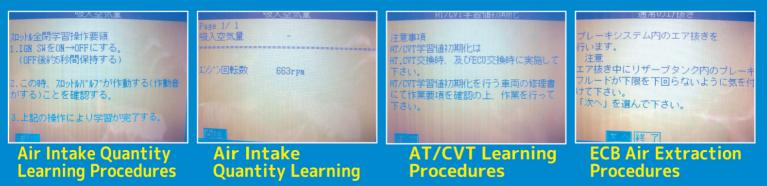


FEATURES OF VEHICLE DIAGNOSTICS

Support a wide range of cars from light-motor to electric vehicles (leaf, i-MiEV, etc), hybrid cars (Prius, Inside, etc), imported cars (Mercedes Benz, BMW, etc) and European cars.

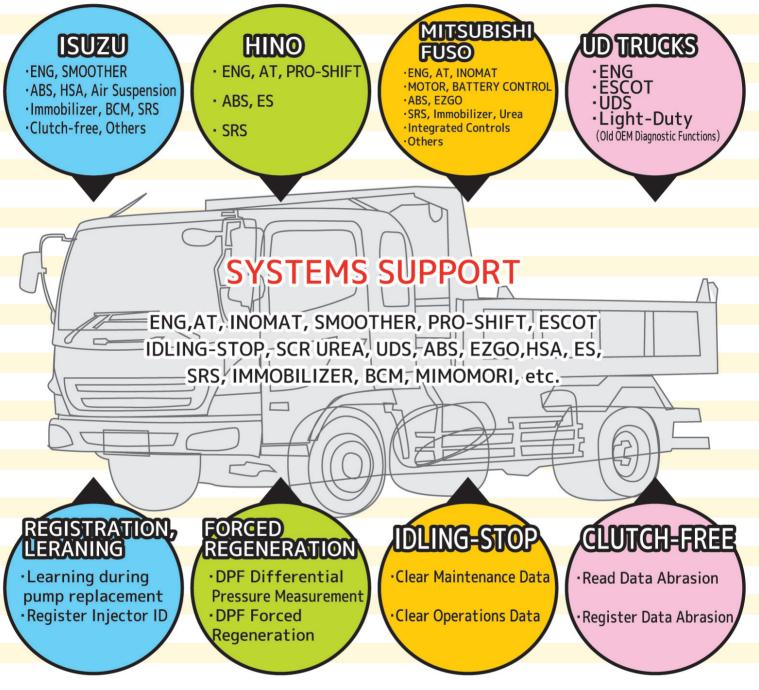


The Diagnostic tester will display the important points and operation methods on learning procedures and initialization during replacement of car parts and ECB fluid replacement in order to work satisfactorily and safely.



FEATURES OF TRUCKS AND BUSES DIAGNOSTICS

Support vehicles such as Light-Duty, Medium-Duty, Heavy-Duty, Forklifts, Rough Terrain Crane, vehicles such as KK, KL, etc. and from 10-year old vehicles to latest on-sale and special vehicles.



The Diagnostic Tester displays the DPF differential pressure reference value, important points, work procedures and the necessary expert knowledge on differential pressure measurement and DPF forced regeneration for satisfactory and safe work.



作業要項 ③DPD差圧を測定し、記録する。 DPD強制再生前にDPD差圧測定を行い、 1kPa以下及び20kPa以上の場合、点検 または、分解し、DPD7ィルターをIF7、ローし、 PMを除去する。

DPF Forced Regeneration Procedure


DPD冉生データリセット	
Page 1/ 1 リセントを実行して下さい。	
ロジャン回転数 DPDモート* DPD距離ステータス DPD再生不良 DPD再生未完了 DPD蓄積ステータス	3328rpm 0 0 0 0 0

DPF Forced Regeneration

DT-3300 Professional DIAGNOSTIC TESTER with 2 CH Oscilloscope!



Measurement of Secondary Ignition Waveform




Measure the secondary ignition waveform with an Oscilloscope

• Ideal for confirmation of sparks during inefficient start-up, detection of failed ignition and comparison of ignition waveform of each cylinder.

DT-3300 Exclusive Option

of



DT-3002 Measurement Circuit Connection Adapter

EASY to configure Oscilloscope Measurement Circuit.

DT-3300 Set (Excluding Option)

- · A dignostic set that can perform works on standard diagnostic coupler-equipped vehicles.
- · Dedicated diagnostic coupler is required for the diagnosis of an exclusive manufacturer's coupler-equipped vehicles.
- · Isuzu car models before year 2007 require a 24V-coupler set.



The contents of this catalogue are subject to change without prior notice.

JAPAN VENTURE INCORPORATED

1532-9 KASAHARACHO, □ MITO CITY, IBARAKI-KEN 🗆 310-0852 JAPAN Ň TEL:029-305-8667(REP)

м

LAZOI

1-9-10 HISHIYA NISHI EAST OSAKA CITY, OSAKA PREFECTURE 577-0807 JAPAN TEL:06-4306-3455

Japan venture

http://www.japan-venture.com